

Cylindrical LED Downlight LP-LF06-10W



Technical data:

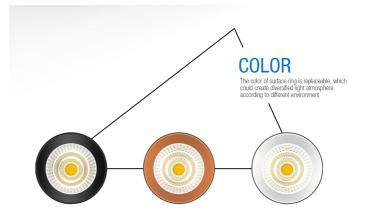
Optical Cylindrical LED Light

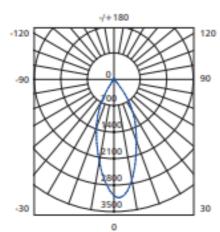
Optical LED light adopts simple design with stylish appearance, easy to install, paying more attention to leisure and comfort. It gives space a clear and lively feelings. Different color of surface ring creates diversified light atmosphere according to environment. The lamp reflector light output is > 86% using AL6063 Aluminum radiator in sand blast oxidation treatment provides excellent heat dissipation and corrosion resistance.

LED power: 7W-10W Luminous Flux: 95lm/W Optics 15°/24°/36° beam angle LED source Citizen -CREE -Bridgelux COB LED 95lm per watt Color temperature 3000K-6000K input voltage AC85-265V Lifespan \geq 40000h Working temperature -30°~50°C CE, IP20 Protection Class I I Dimension Diameter 90 X Height 90mm Integral Driver body made of fire resistance ABS Material composed of Constant current power supply and intelligent integrated circuits PF>0.9

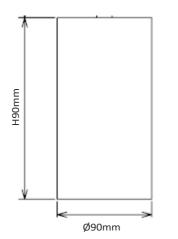
Make: Lumeplus LP-LF06-10W







UNIT: cd AVERAGE BEAM ANGLE(50%): 39.5 DEG



Modifications are possible due to the constant development and improvement of LED technology Lumeplus Subject to technical modification 3.2017