LPCHS3





Suspended Light

CustomChandelier

Coordinates is a lighting system with diffuse light composed of horizontal and vertical luminaries arranged in a bright grid of various shapes and complexities. Each element is made of extruded anodized aluminum with a champagne for black. And opal PMMA diffuser with an integrated LED strip for custom Installations. Each coordinates configuration includes its own ceiling rose installation with a remote power supply.



Input voltage: AC110-240V

Light Source: SMD COB Strip LED Dimension: L2000*B1060mm

Color temperature: 2700K,3000K,4000K

CRI>90 Lifespan ≥50000h

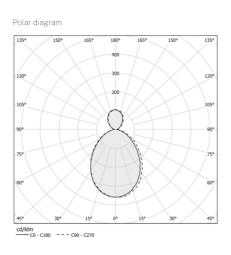
Material Aluminum + Iron + Silicone Working temperature: -30°~50°C

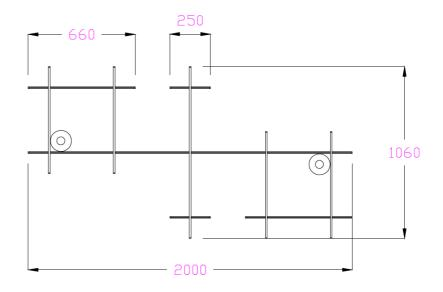
CE, IP20 Protection Class II

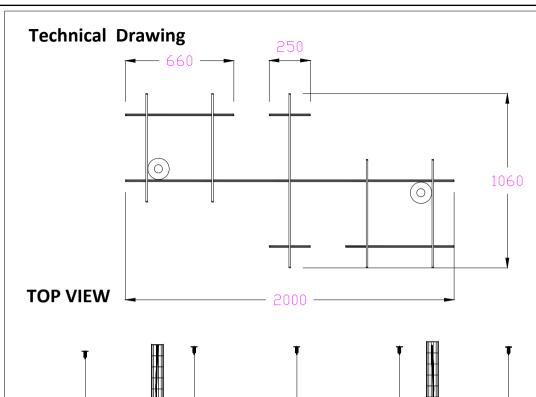
Finish Black/Champagne 3 year Warranty

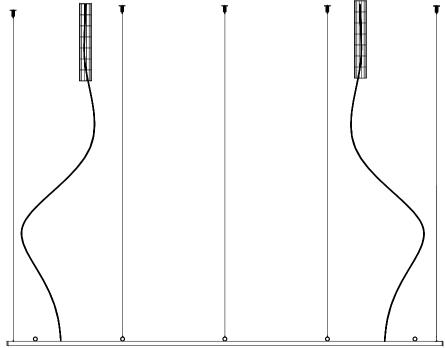


Make: Lumeplus LPCHS3

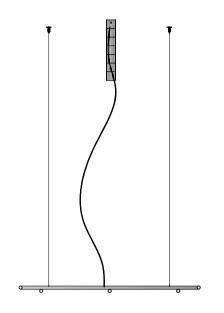








FRONT VIEW



SIDE VIEW



Refrence Image



PROJECT NAME :

INSTALLATION AREA:

CUSTOMER CONFIRMATION:

Model No		LPCHS3		
Fixture Type		PENDANT		
Dime	nsion	L2000*B1060		
Finish				
Weigh	nt			
Quantity				
Light Source		Built-in LED		
Standard		CE		
REV NO	REV DATE	DESCRIPTION		
REVISIONS				

CLIENT

Drawed by	МН
Checked by	AX
Proportion	
Date	

Length in: MM

LPCHS4





Suspended Light

CustomChandelier

Coordinates is a lighting system with diffuse light composed of horizontal and vertical luminaries arranged in a bright grid of various shapes and complexities. Each element is made of extruded anodized aluminum with a champagne for black. And opal PMMA diffuser with an integrated LED strip for custom Installations. Each coordinates configuration includes its own ceiling rose installation with a remote power supply.



Input voltage: AC110-240V

Light Source: SMD COB Strip LED

Dimension: L2000*B800mm

Color temperature: 2700K,3000K,4000K

CRI>90 Lifespan ≥50000h

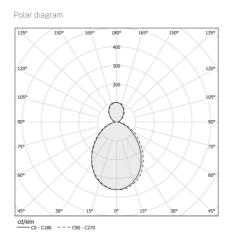
Material: Aluminum + Iron + Silicone Working temperature: -30°~50°C

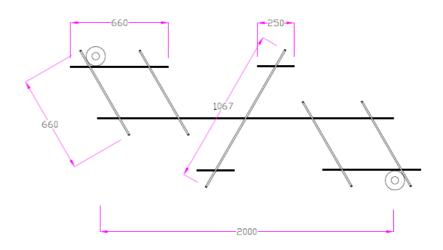
CE, IP20 Protection Class I I

Finish Black/Champagne 3 year Warranty

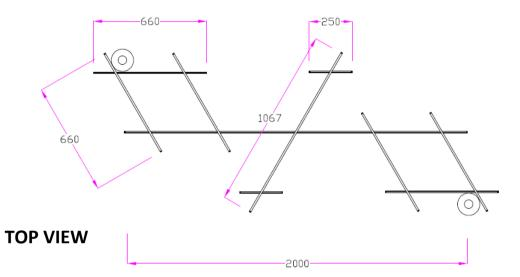


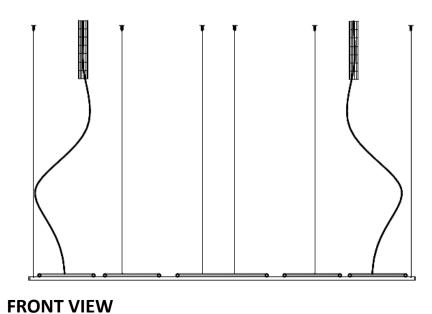
Make: Lumeplus LPCHS4






Technical Drawing







SIDE VIEW



Refrence Image



PROJECT NAME :

INSTALLATION AREA:

CUSTOMER CONFIRMATION:

Model No	LPCHS4		
Fixture Type	PENDANT		
Dimension	L2000*B800		
Finish			
Weight			
Quantity			
Light Source	Built-in LED		
Standard	CE		
REV NO REV DATE	DESCRIPTION		
REVISIONS			

CLIENT

Drawed by	МН
Checked by	AX
Proportion	
Date	

Length in: MM